# Let's Do SCIENCE

## Grade 2 Gamebook



# Let's Do SCIENCE

## Grade 2 Gamebook

Name: \_\_\_\_\_



#### Copyright © Regal Education Inc

Published under license by Regal Education Inc

10 Pienza, Irvine, CA 92606, United States www.regaleducation.org

### Let's Do Science Gamebook Grade 2

First edition 2022 This edition is published by Regal Education Inc. *Maryia Chautayeva* 

ISBN 978-1-957095-35-6

#### ALL RIGHTS RESERVED

This book or parts thereof may not be reproduced in any form, stored in any retrieval system, or transmitted in any form by any means – electronic, mechanical, photocopy, recording, or otherwise – without prior written permission of the copyright owner.

While every effort has been made to cite sources of material adapted and reproduced in a precise and as helpful manner as possible, we cannot be certain of the original source copyright holders/owners in some cases. To these copyright holders, we offer our sincere apologies and hope they will take our liberty in good faith. We welcome any information which would lead us to the original source.

Images and Illustrations: Freepik.com / Pixabay.com / Clipart.com

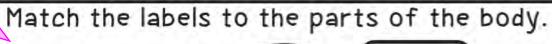
Gamebook is a supplementary material to be used in the classroom and at home to diversify the learning routine, provide students with engaging materials that would help them to improve not only their academic, but also cognitive and social skills.

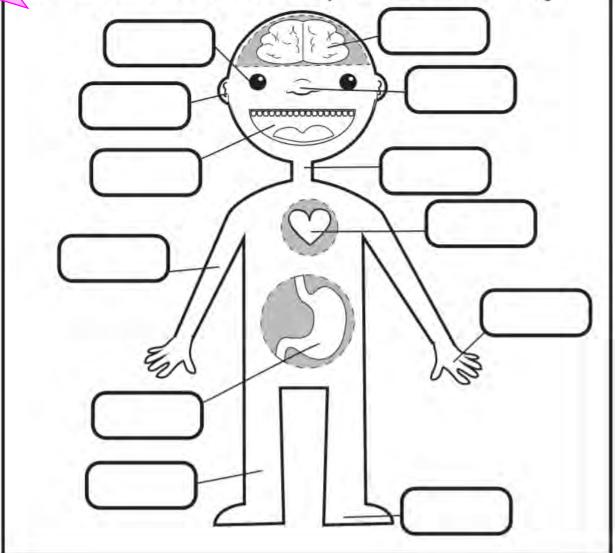
Games offered in this book allow children to use their creativity while:

- ✓ developing dexterity,
- ✓ training memory and attention span,
- ✓ developing cognitive and emotional strength,
- ✓ learning the importance of teamwork and collaboration,
- ✓ improving cognitive and interpersonal skills.



Unit 1





NOSE ) ( EY

EYE ) (HEART

ARM

NECK

LEG

HAND

BRAIN

FOOT


MOUTH

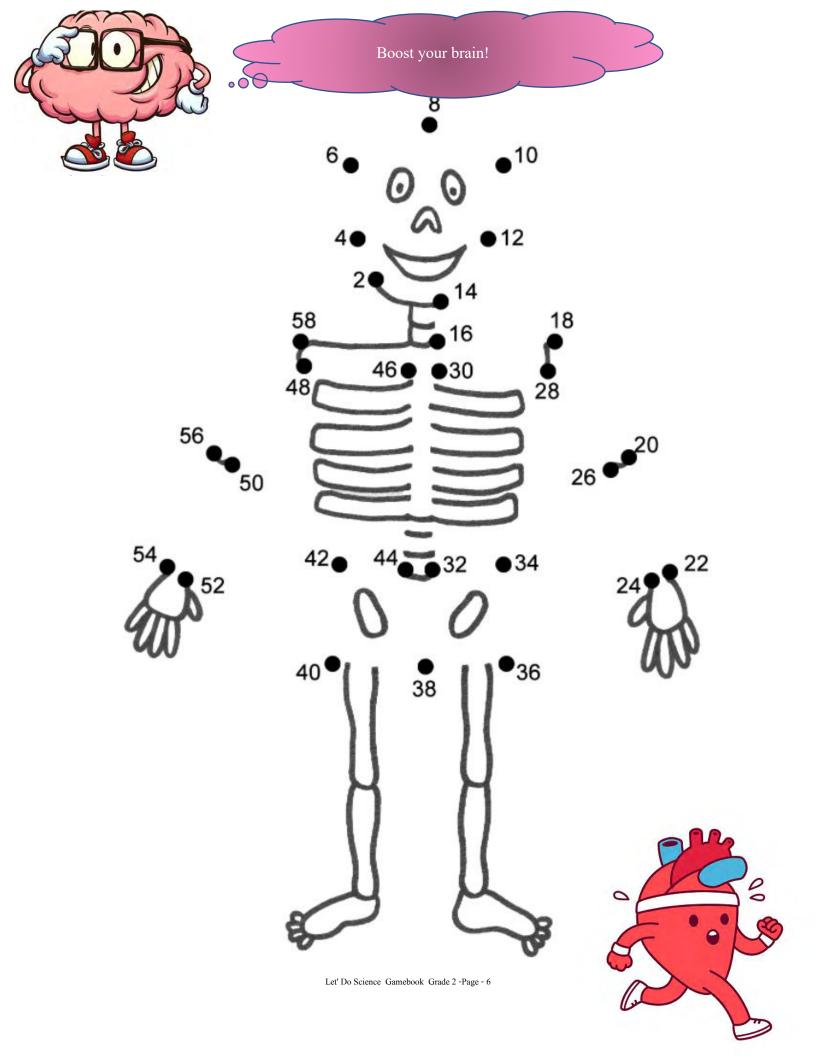
STOMACH


EAR

Let' Do Science Gamebook Grade 2 -Page - 4









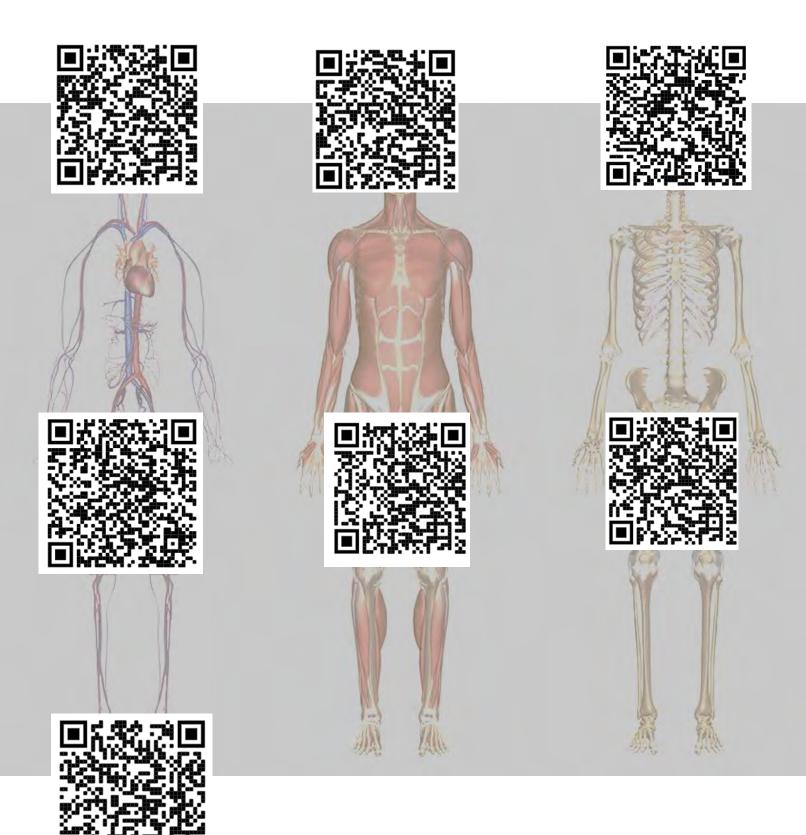
Glue the skelleton here and color it.

В	Blood Body ones Brain Ear		Fir Ha	yes eet igers ands eart		St	louth Nose omac Toes ongu	eh				
N	T	0	E	S	J	Н	В	0	D	Y	W	M
C	I	T	E	W	D	0	0	L	В	0	P	S
Н	D	Α	T	W	I	E	J	R	G	F	0	S
S	C	Z	R	E	H	D	Z	Y	Α	L	F	D
Н	L	A	W	В	E	F	I	N	G	E	R	S
A	U	W	M	S	A	W	T	V	Z	V	0	M
N	В	G	C	0	R	Y	Z	0	X	K	Q	U
D	M	S	E	K	T	В	T	Q	N	Q	L	M
S	T	E	C	V	0	S	F	E	V	G	0	0
U	0	Y	P	N	R	E	D	U	E	U	U	U
0	H	E	E	S	0	N	E	C	T	F	S	E
R	Z	S	S	M	V	V	Н	Н	I	U	U	V
U	P	D	M	P	D	E	S	J	I	I	U	N



Boost your brain with the word hunt.


#### To play online, scan the QR codes.



Unit 2

To play online, scan the QR codes.

### Plants and Animals










Let' Do Science Gamebook Grade 2 -Page - 12



Circle the words that describe a forest habitat. Circle the animals that live there. Compare your answers with your friends'.

Empty	Dry	Underwater
Many trees	Rainy	Lots of animals
Mossy	Thick	Damp












Circle the words that describe a desert habitat. Circle the animals that live there. Compare your answers with your friends'.

Cold	Dry	Sparse vegetation
Little precipitation	Snowy	Sandy
Very hot	Empty	Damp











Circle the words that describe a grassland habitat. Circle the animals that live there. Compare your answers with your friends'.

Hot	Glacial	Dry
Mossy	Flat area	Treeless
Vast	Open	Frigid












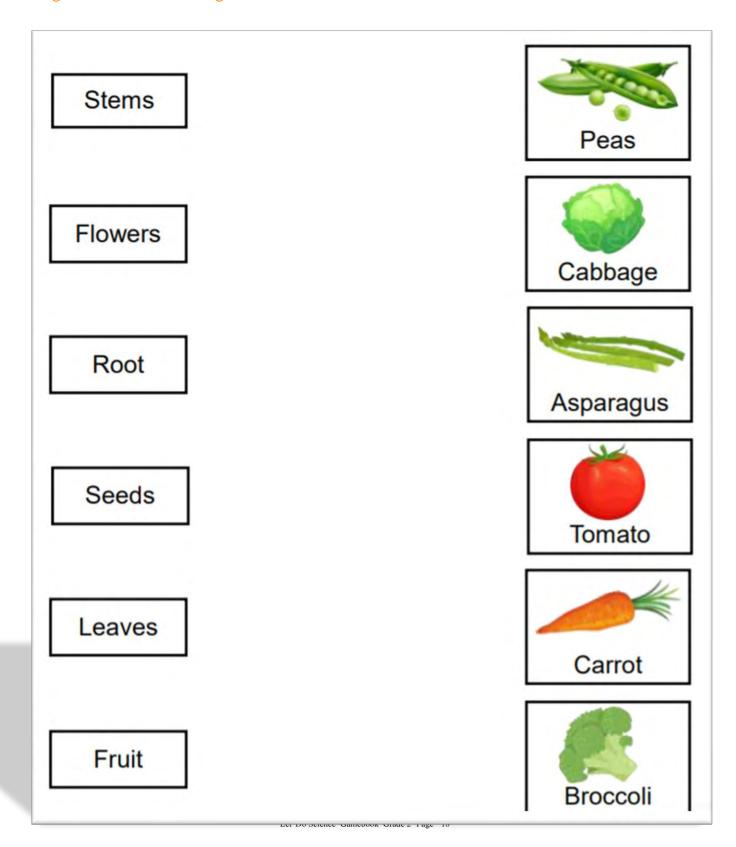
Write down the features of the dolphin and the camel that allow them to survive in the places they live. Compare your answer with your friends'.




# Match the type of the animal with its description and a picture. Compare your answers with your friends'.

Mammals	Cold-blooded animals that have dry skin covered with scales or	
	bony plates.	Tortoise
Fish	Cold-blooded vertebrates typically living on land but breeding in water.	Duck
Reptiles	Tiny animals with hard bodies, 2 antennae and legs. They often have wings.	Frog
Insects	Warm-blooded animals with fur or hair.	Fish
Birds	Warm-blooded animals. They have wings and feathers.	Cat
Amphibians	They live in the water and breathe with gills.	Butterfly
Amphibians	Let' Do Science Gamebook Grade 2 -Page - 17	Butterfly


Match the food with the part of the plant it comes from. Compare your answers with your friends'.



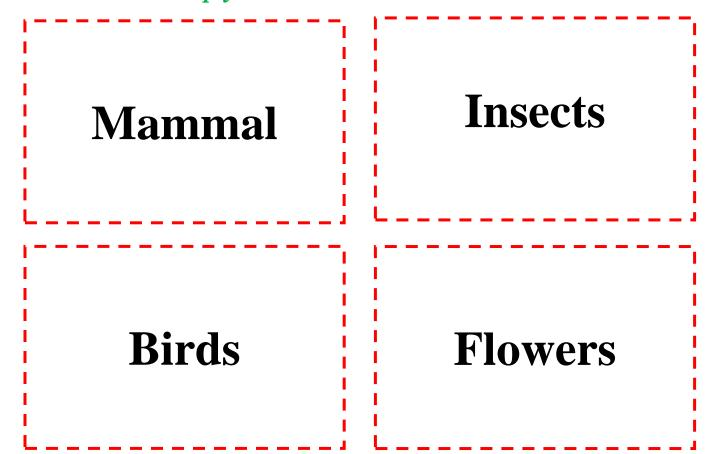
Match the food with the part of the plant it comes from. Compare your answers with your friends'.



Match the tree (or vine) with the fruit. Name the fruit. Compare your answers with your friends'.



- **✓** Cut out the vocabulary cards.
- ✓ Check how many words you remember.
- ✓ At the back of each card write down any information you find to be important about this word.
- ✓ Compare your notes and your friends`.
- ✓ Play with your friends.
- ✓ Mix all the cards together.
- ✓ Draw (take) a card. Read the word and try to guess what is written at the back of a card.
- ✓ Read what is written at the back of a card and try to guess a word.
- ✓ You can make up your own rules.



**Fruits Roots** Stem **Reptiles Pollination Amphibians** Seed Leaves **Dispersal** 

**Fish Habitat** Lake **Desert Tundra Diversity Temperate** Wetland **Forest** 

Savanna Ocean **Tropical Pond Rainforest** Sunlight River Wetland **Tundra**